COMMERCIAL PRICES ARE ROUTINELY HIGHER THAN MEDICARE FOR THE SAME SERVICE

Physician Services



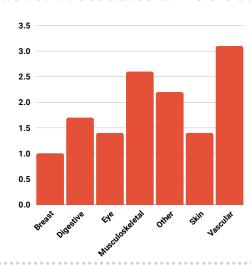
In 2017, commercial prices for professional services were, on average, **122%** of Medicare rates nationally.



Across states, commercial prices varied dramatically from **98%** of Medicare to **188%**.

ESI to Medicare Reimbursement Ratio for Procedures in ASC Setting

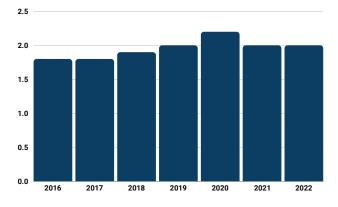
Employer sponsored insurance paid **twice** as much as Medicare for services at Ambulatory Surgical Centers



Ground Ambulance

In 2022, the average ESI payment for a one-way ambulance trip was 2.0 times the average Medicare reimbursement. In 2016, ESI payments were 1.8 times Medicare. This suggests that commercial prices grew faster than Medicare over that period.

Commercial to Medicare Price Ratio for Standard Ground Ambulance Trip



Health Prices



MAMMOGRAPHY

ESI \$393

Medicare \$182

Price Relative to Medicare: 215%

INPATIENT HIP REPLACEMENT

ESI \$34,396

Medicare \$16,938

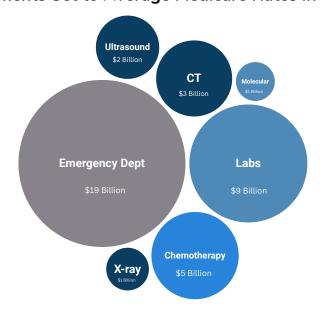
Price Relative to Medicare: 203%

On average, ESI pays nearly 3x Medicare for Hospital Outpatient Services



In 2021, if commercial insurers paid Medicare rates, spending on outpatient services would have been **\$76B** lower.

Estimated Savings in Total ESI Spending with Payments Set to Average Medicare Rates in 2021



HEALTH CARE COST INSTITUTE

